## **Local Community Partnerships**



#### Clean Cities Coalitions



Nearly 100 coalitions with thousands of stakeholders

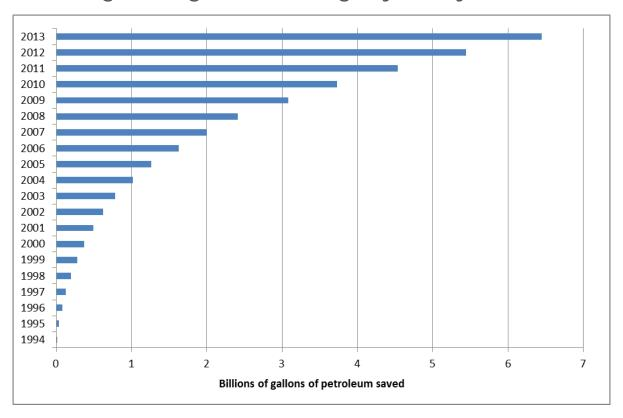
www.cleancities.energy.gov

### Clean Cities Success



### **Nearly 6.5 Billion Gallons of Petroleum Reduction since 1993**

- Nearly 600,000 AFVs on the road in the US
- Nearly 20,000 alternative fueling and charging stations
- Long term goal of 2.5B gal/year by 2020





U. S. Department of Energy

### Alternative Fuels Data Center



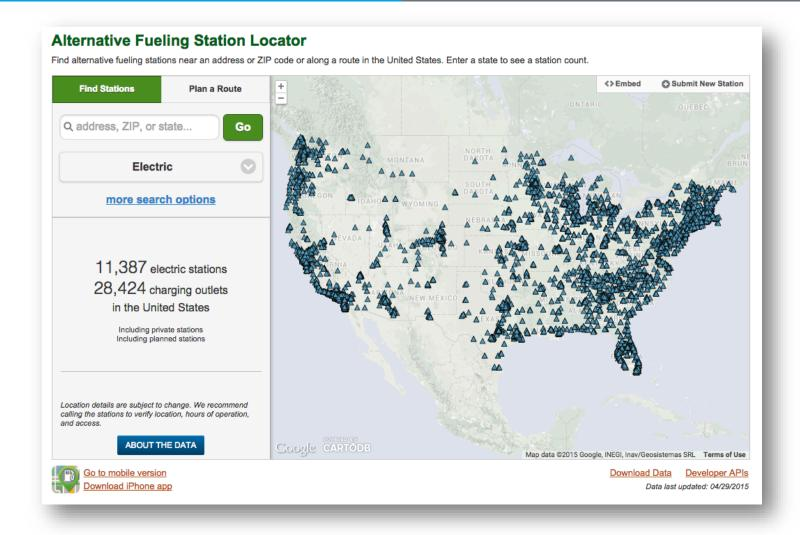


- Alternative Fuel Price Report
- Alternative Fuel Station Locator
- Cost Calculators
- Data, Analysis, and Trends
- Idle Reduction Equipment Listing
- Incentives and Laws
- Searchable Document Database
- State Information pages
- Technology Bulletins & Newsletters
- Vehicle Searches

www.afdc.energy.gov/

## Alternative Fueling Station Locator

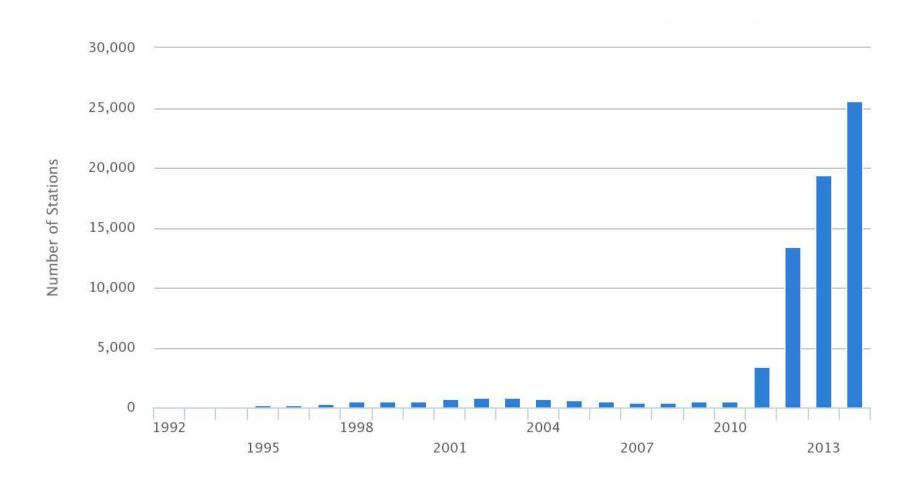




www.afdc.energy.gov/locator/stations/

# **EVSE Development Over Time**



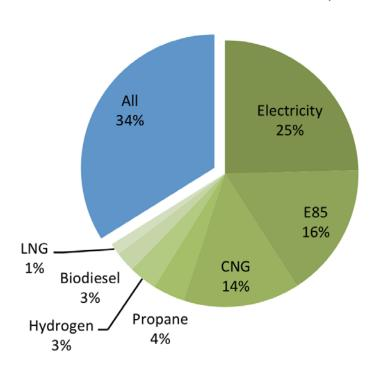


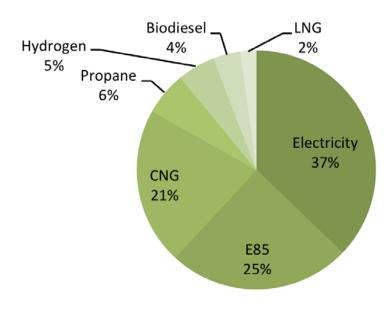
### Station Locator Views - 2014



#### **Station Locator Breakdown by Fuel**

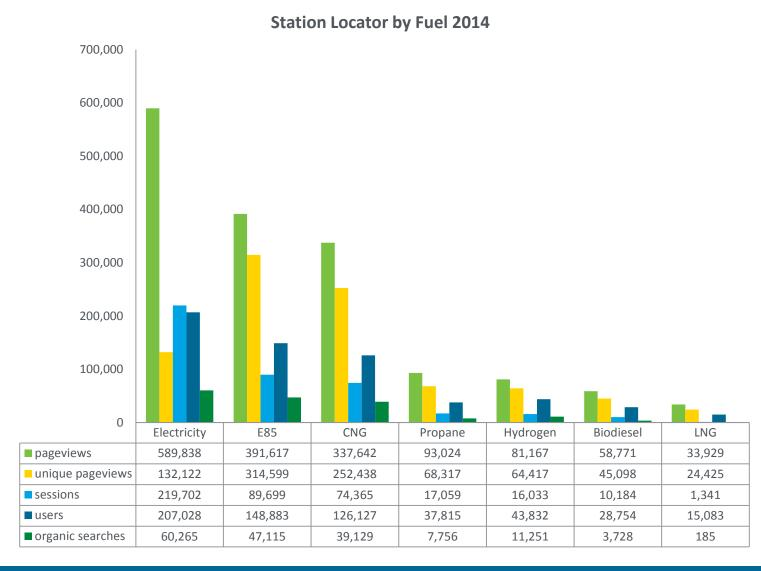
(% of Pageviews in 2014)





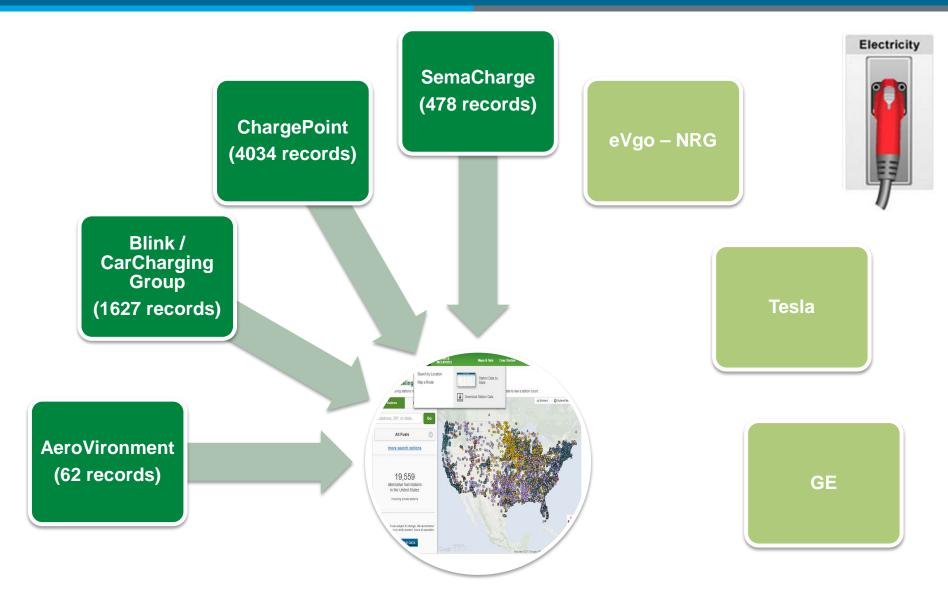
## Station Locator Views - 2014





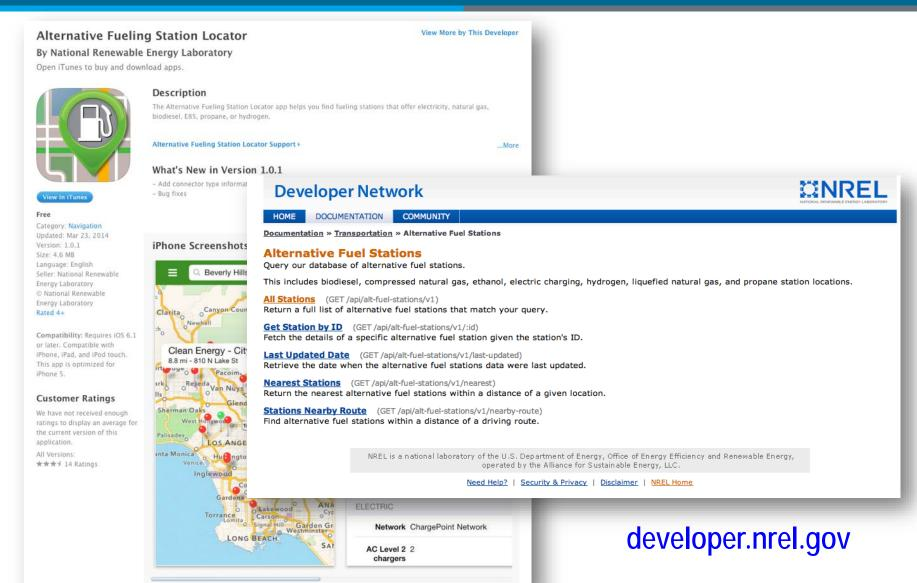
## Electricity: Daily API Imports





## Accessing Alternative Fueling Station Locator Data





### Publications & Outreach



### **Plug-In Electric Vehicle Handbooks**

- Consumers
- Fleet Managers
- Station Owners
- Electrical Contractors
- Workplace

### **PEV Deployment Case Studies**

- Houston
- Los Angeles
- Oregon
- Raleigh
- Many more in case study database



http://www.afdc.energy.gov/case